



# iQ Platform-compatible PAC Energy Measuring Module





### Realizing faster data measurement refresh cycle

The MELSEC iQ-R Series lineup includes the energy measuring module. Capable of processing measured data at a refresh cycle of 10 ms, the energy measuring module is ideal for energy saving, facility monitoring, and quality control at the manufacturing site. Improved productivity of both equipment and the production line can be achieved by synchronizing the monitoring of consumed energy and specific energy consumption management with the control program.

#### Improvements

- Faster measured data refresh cycle (10 ms)
- Energy measurement functions can be added to the MELSEC iQ-R base unit, reducing space and wiring
- Conformance to the United States (UL), European (CE Marking) and Korean (KC Marking) standards ensures installation in equipment for overseas markets

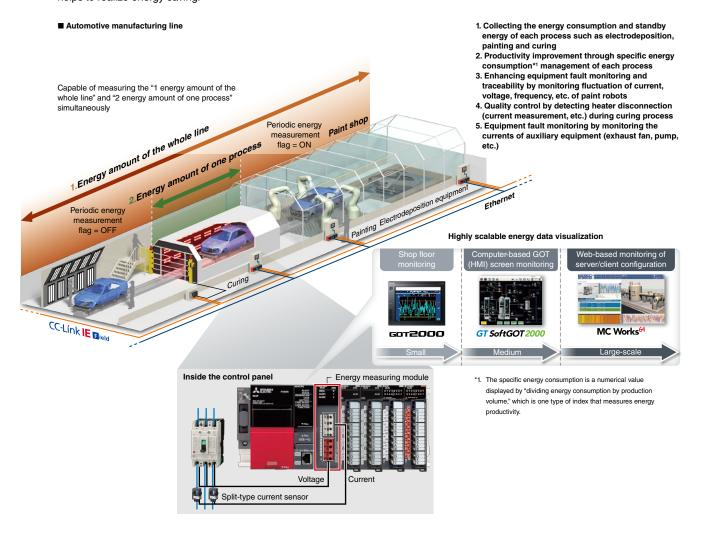
## Modular design realizing compact size with minimal wiring

The module can be installed directly on the MELSEC iQ-R base unit unlike a conventional energy measuring device that requires extra space for the device and communication cables, realizing reduced space and less wiring. In addition, communication programming is not required, further reducing engineering. By using GX Works3, configuration can be done using the parameters, while setting and measured values can be confirmed easily supporting a quick implementation of the measuring system.

Energy measuring module


### Improved energy saving and productivity on the production line through energy measurement synchronized with control program

Managing both energy amount and production data (production volume, non-defective volume, etc.) of the facility realizes specific energy consumption management according to model and process. By visualizing the points where specific energy consumption are deteriorating, problems at production site can be detected in real time, allowing operation improvement. The energy consumption during production and non-production can be collected by turning on the measurement flag during production using the periodic electric energy measurement function. Monitoring wasteful standby energy during non-production helps to realize energy saving.



#### Modular design realizing compact size with minimal wiring

Energy measuring modules can be introduced easily as they require minimal space and wiring, unlike conventional energy measurement devices that require space for the device and communication cables. The module can be installed directly on a vacant slot of the MELSEC iQ-R base unit, enabling measurement functions to be added without changing the layout in the control panel. Split-type current sensors can be easily attached to the pre-installed cables. Engineering time can also be reduced as there is no need to create a separate communication program between the energy measuring module and programmable controller.

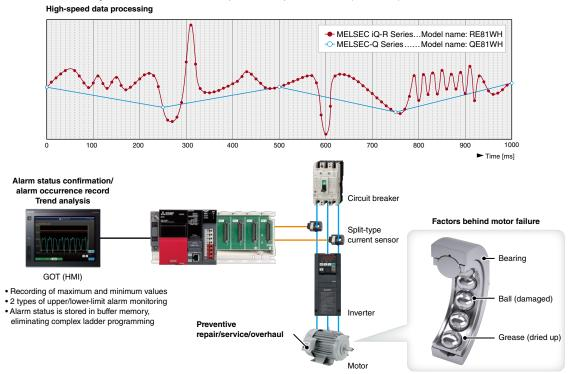


<sup>\*2.</sup> A configuration where measurement data is collected using a programmable controller

#### Faster data measurement refresh cycle (10 ms)

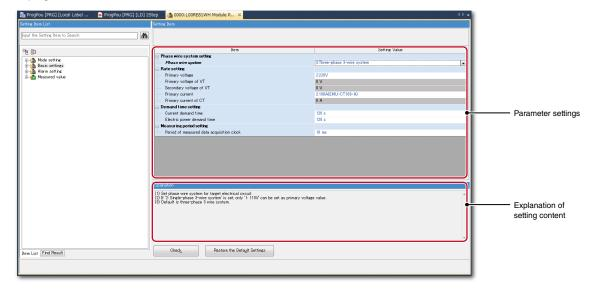
Energy measuring modules are capable of detailed energy measurement for individual production equipment. Using only one module, highly detailed information such as electric energy (consumption and regeneration), reactive energy, current\*1, voltage\*1, electric power, power factor, frequency, harmonic current, and harmonic voltage can be measured. With constant current monitoring of motors and other devices, it is possible to avoid line stoppages and downtime; thereby reducing delivery time issues due to production stoppages as well as maintenance related labor and costs. Moreover, by detecting abnormal voltage or current in manufacturing equipment and removing products manufactured during the time of abnormality, shipping defective products can be prevented.

\*1. Waveform data for current and voltage can also be obtained. For further details, please refer to the product user's manual (detailed edition)



#### Easier implementation of measuring systems by utilizing GX Works3

Registering parameters can be done using GX Works3. Ladder programming is no longer necessary and setting is done by displaying the setting item name and guidance at the bottom of the screen. Setting values and measured values can be easily confirmed on the intelligent function module monitor screen without having to check buffer memory assignment with a manual. In addition, auto refresh function transfers data in the buffer memory to specified devices, eliminating reading/writing data from the ladder program.



### iQ Platform-compatible PAC **Energy Measuring Module**

#### **Specifications**

Item	RE81WH			
Number of measurable circuits	1			
Phase-wire systems	Single-phase 2-wire, single-phase 3-wire, three-phase 3-wire			
Instrument ratings				
Current circuit	5, 50, 100, 250, 400, 600 A AC  (Using dedicated split-type current sensor. Each value indicates current sensor's primary current value.)  5 A AC  (Using dedicated 5 A current sensor. 5 A current sensor is used with two-stage configuration in combination with current transformer (CT). Primary current value can be set up to 6,000 A.)			
Frequency (Hz)		50/60 (frequency automatically judged)		
Voltage circuit		50/00 (noquonoy automatically judged)		
Single-phase 2-wire, three-phase 3-wire		110, 220 V AC common		
Single-phase 3-wire		110 (1-2 lines, 2-3 lines), 220 V AC (1-3 lines)		
Measurement specifications		- (		
Data refreshing cycle (ms)		1010000 (able to set in increments of 10 ms)		
Measurement items/main unit tolerance (current sensors not included in tolerance)	Current,*1 current demand Voltage*1 Electric power, electric power demand Reactive power Apparent power Harmonic current Harmonic voltage Frequency Power factor Electric energy Reactive energy	: ±1.0% (against 100% of the rating) : ±2.5% (against 100% of the rating) : ±2.5% (against 100% of the rating) : ±2.5% (against 100% of the rating) : ±1.0% (4565 Hz range) : ±3.0% (against an electrical angle of 90°) : ±2.0% (5100% of the rating range, power factor = 1) : ±2.5% (10100% of the rating range, power factor = 0)		
Transient overvoltage	Measurement circuit: CAT Ⅲ			
Commercial frequency withstand voltage  Applicable standards*2	2210 V AC for 5 s  (between voltage/current input terminals - programmable controller power supply and GND terminals)  EMC : EN61131-2: 2007, EN61326-1: 2013 Safety standards : EN61131-2: 2007, EN61010-1: 2010			
Power failure backup	UL61010-1 : 3rd Edition  Non-volatile memory backup  (Recorded items: setting values, maximum/minimum values and date/time of occurrence, electric energy  (regeneration, consumption), reactive energy, periodic electric energy)			
Number of occupied I/O points	(regeneral	(regeneration, consumption), reactive energy, periodic electric energy)		
Applicable software packages	GX	GX Works3 Version 1 SW1DND-GXW3-E 1.040S or later		
Operating environment				
Operating ambient temperature (°C) Operating ambient humidity	C	055 (daily average temperature of 35°C or lower) 595% RH (no condensation)		
Storage ambient temperature (°C) Operating altitude (m)	–2575 2000 or less			

<sup>\*1.</sup> Waveform data for current and voltage available. For details, refer to the user's manual (details).

#### Split-type current sensor

Model name	Rated primary current	UL/CE compatible
Split core current sensor	,	, , , , , , , , , , , , , , , , , , , ,
EMU-CT5-A*3	5 A	-
EMU-CT50-A	50 A	-
EMU-CT100-A	100 A	-
EMU-CT250-A	250 A	-
EMU-CT400-A	400 A	•
EMU-CT600-A	600 A	•
EMU-CT50	50 A	•
EMU-CT100	100 A	•
EMU-CT250	250 A	•
5 A split-type current sensor		
EMU2-CT5*3	5 A	•

#### 5 A split-type current sensor cables

Model name	Cable length	UL/CE compatible
5 A split-type current sensor cable*4		
EMU2-CB-Q5A	0.5 m	•
Extension cable (standard type)*5		
EMU2-CB-T1M	1 m	•
EMU2-CB-T5M	5 m	•
EMU2-CB-T10M	10 m	•
Extension cable (separate type)*5		
EMU2-CB-T1MS	1 m	•
EMU2-CB-T5MS	5 m	•
EMU2-CB-T10MS	10 m	•

- \*3. If measuring high-voltage circuits or using an existing CT, connect a 5 A split-type current sensor to the primary side of the CT (\*/5 A).
- \*4. Be sure to use when using the EMU2-CT5.
- \*5. Used if EMU2-CT5 is extended

#### Country/Region Sales Office

USA++1-847-478-2100	
Mexico+52-55-3067-7500	
Brazil+55-11-4689-3000	
Germany+49-2102-486-0	
UK+44-1707-28-8780	
Ireland++353-1-4198800	
Italy+39-039-60531	
Spain+34-935-65-3131	
France+33-1-55-68-55-68	

Czech Republic ··· +420-251-551-470
Poland++48-12-347-65-00
Sweden++46-8-625-10-00
Russia++7-812-633-3497
Turkey++90-216-526-3990
UAE+971-4-3724716
South Africa +27-11-658-8100
China+86-21-2322-3030
Taiwan++886-2-2299-2499

Korea+82-2-3660-9530
Singapore++65-6473-2308
Thailand++66-2682-6522
Vietnam++84-8-3910-5945
Indonesia+62-21-3192-6461
India+91-20-2710-2000
Australia+61-2-9684-7777

Company names and product names used in this document are trademarks or registered trademarks of their respective companies.

#### 1 For safe use

To use the products listed in this publication properly, always read the relevant manuals before use.

MITSUBISHI ELECTRIC CORPORATION

MITSUBISHI **ELECTRIC** Changes for the Better

菱の自動化システム株式会社

杭州菱设自动化系统有限公司

JAPAN MSHE © 2003-2022

http://Mitsubishi-Japan.com.cn

杭州江干区大农港路1298号创微智慧产业园2幢4066室 热线: 13588403030 电话: 0571-86465794 传真: 0571-86462204 QQ营销在线: 37719773

多功能仪表 控制器

交流互感器

变压器

低压配电

数控系统

张力控制

人机界面

伺服电机

运动控制

<sup>\*2.</sup> For details on safety certification conformance conditions, refer to the user's manual (details).